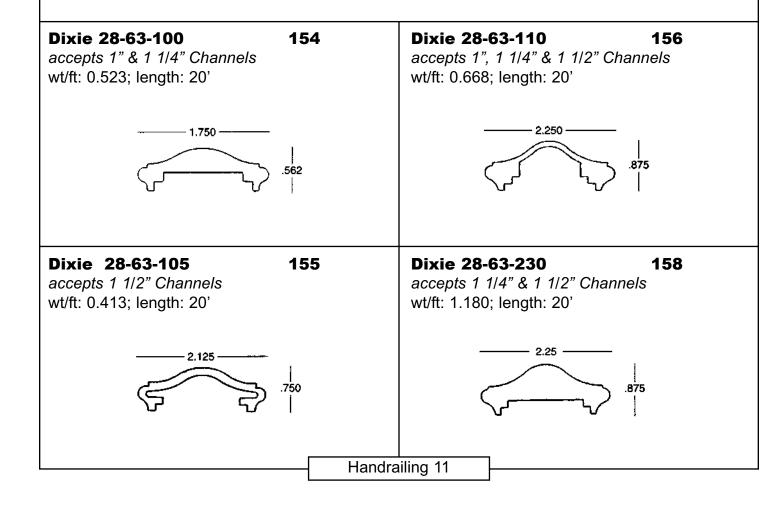
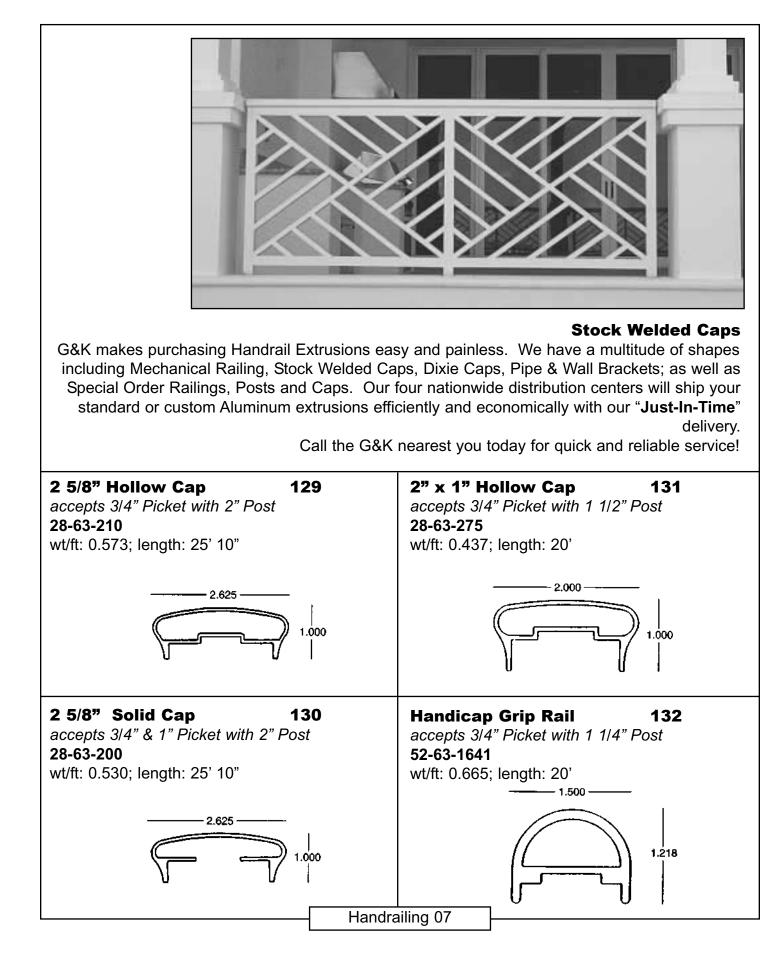
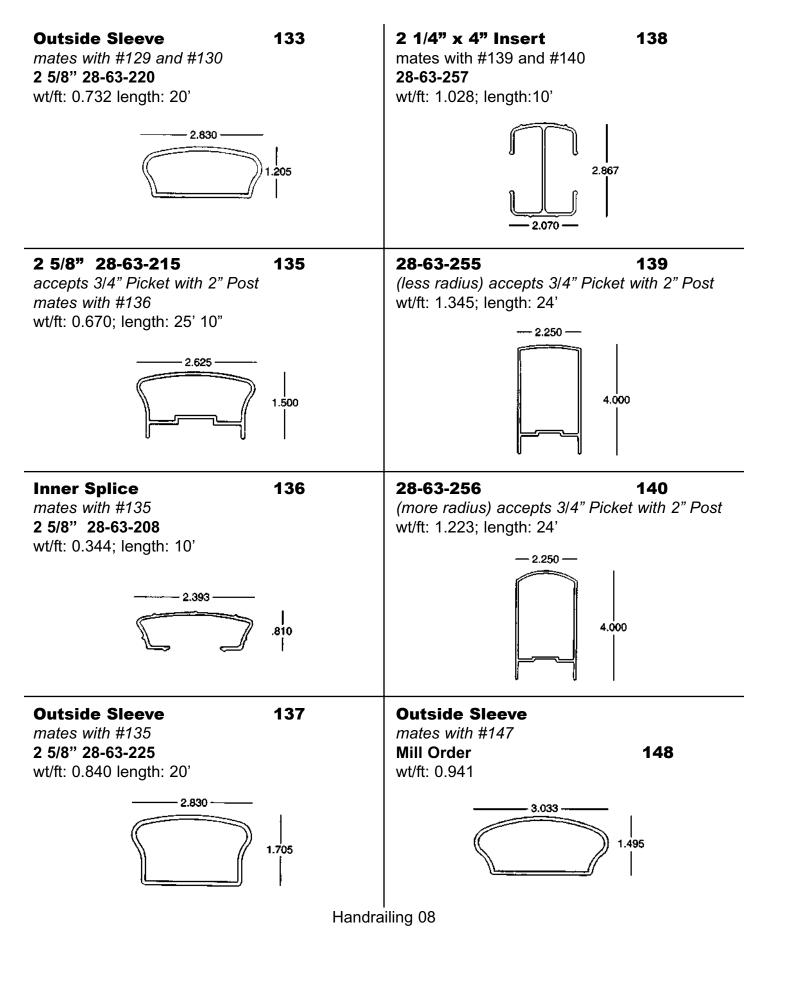
Dixie Caps

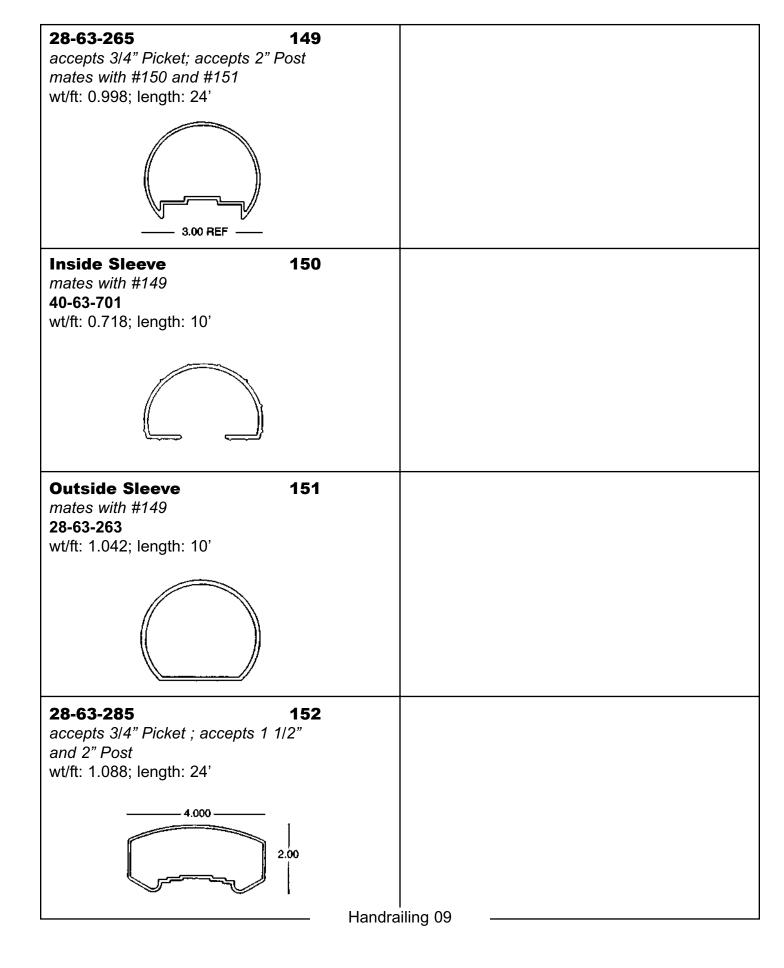
G&K makes purchasing Handrail Extrusions easy and painless. We have a multitude of shapes including Mechanical Railing, Stock Welded Caps, Dixie Caps, Pipe & Wall Brackets; as well as Special Order Railings, Posts and Caps. Our four nationwide distribution centers will ship your standard or custom Aluminum extrusions efficiently and economically with our "**Just-In-Time**" delivery. Call the G&K nearest you today for quick and reliable service!












Railing Channel (with welding legs) 6063-T5

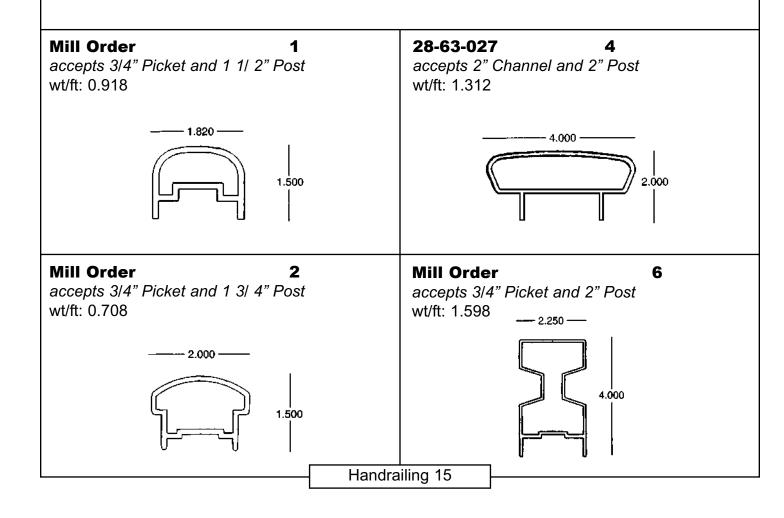
Stock Code	<u>Size in Inches</u>	Approx. <u>Wt/Lin ft.</u>
13-63-300	1 1/2 x 1 x .093/.56 x 25' (receives .750 picket)	0.322
13-63-305	1 1/2 x 12' Channel Cover Plate	0.169
13-63-264	1 3/4 x 3/4 x .093/.062 x 24' (receives .750 picket)	0.330
Mill Order	1 3/4 Channel Cover Plate	0.168
13-63-261	2 x 7/16 x .093 x 25' 2" (no legs)	0.294
13-63-262	2 x 3/4 x .125/.090 x 23' 10" (no legs)	0.440
13-63-266	2 x 1 x .093/.056 x 25' (receives .750 picket)	0.395
13-63-227	2 x 16' Channel Cover Plate	0.166

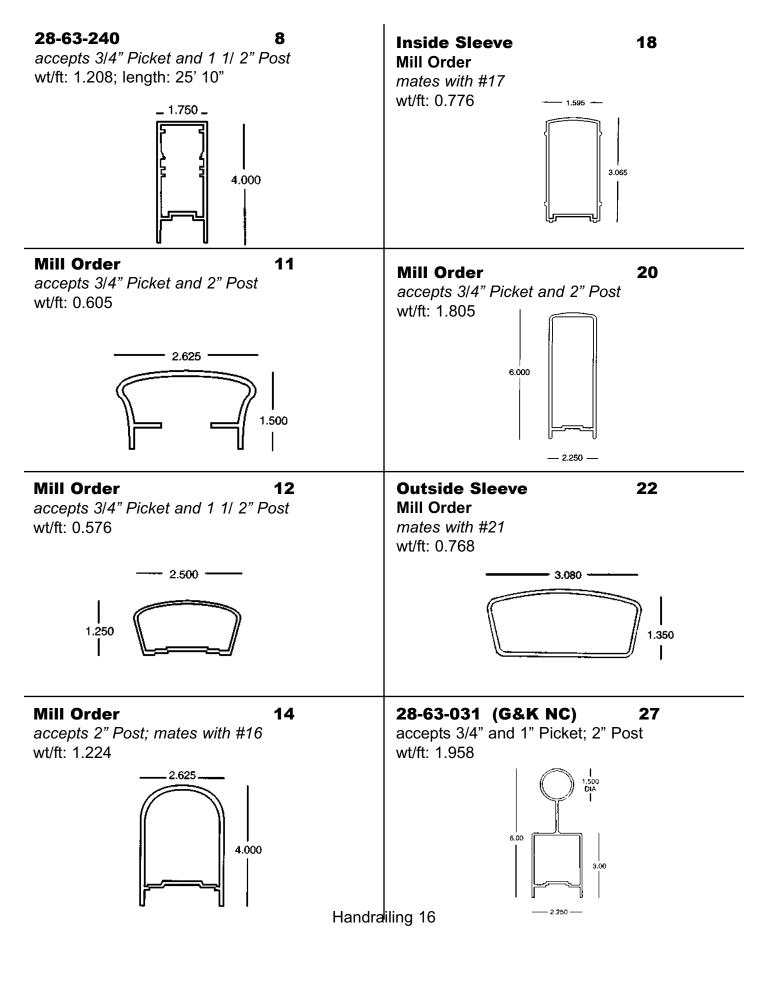


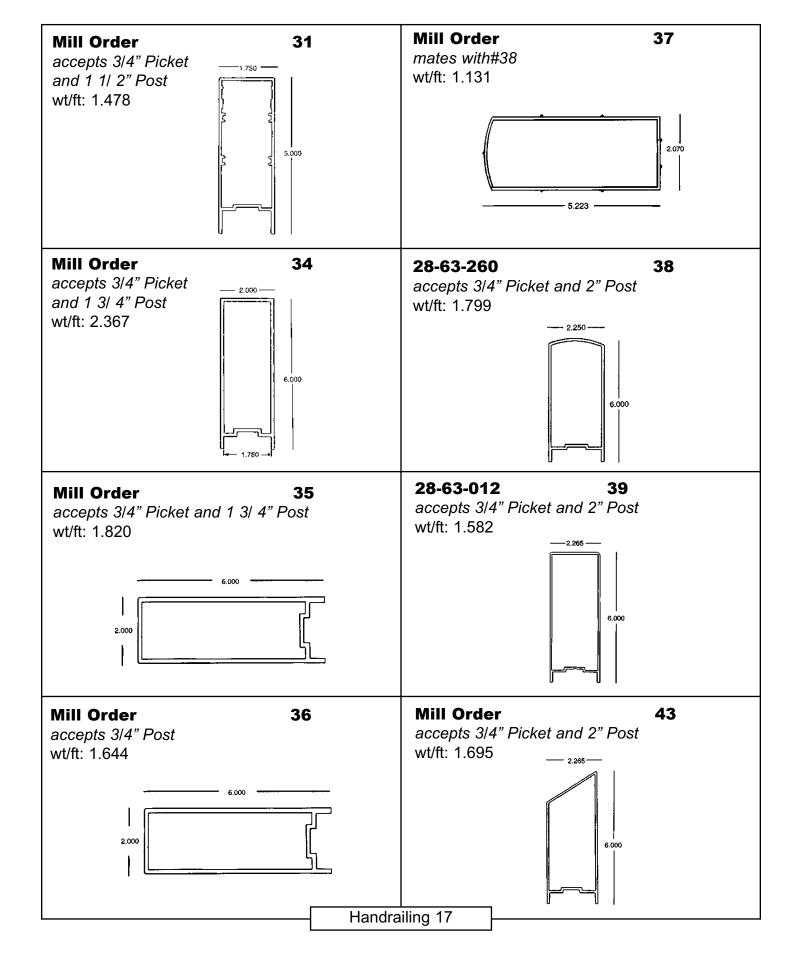
Special Order: Railing, Posts, and Caps

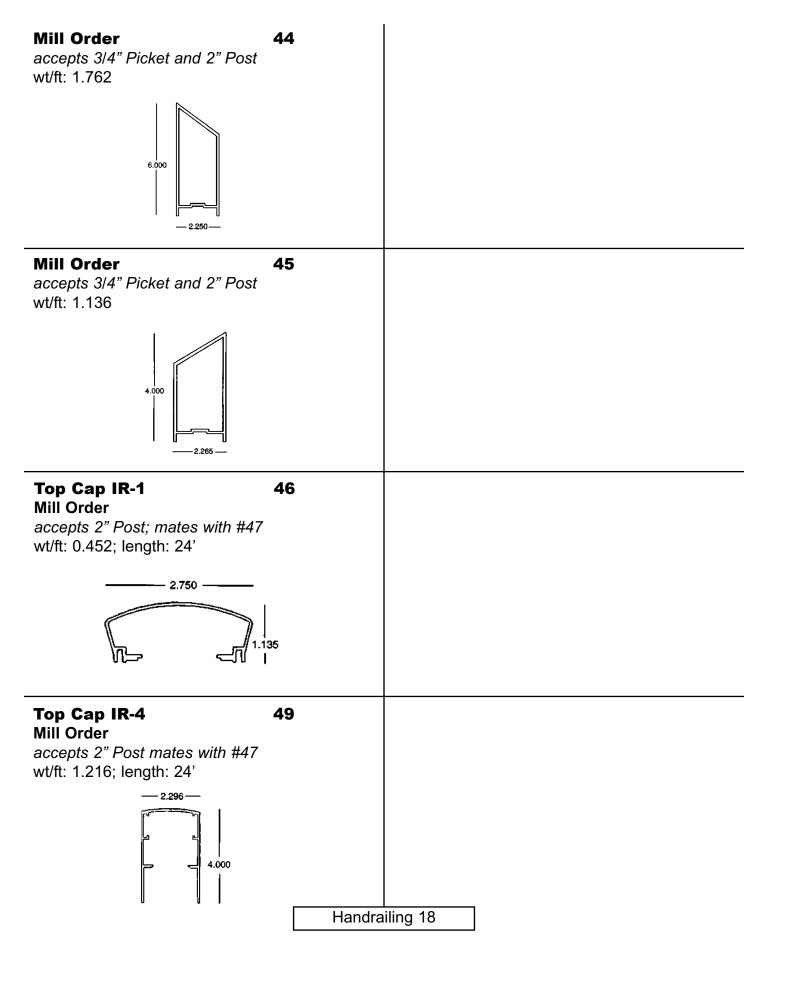
G&K makes purchasing Handrail Extrusions easy and painless. We have a multitude of shapes including Mechanical Railing, Stock Welded Caps, Dixie Caps, Pipe & Wall Brackets; as well as Special Order Railings, Posts and Caps. Our four nationwide distribution centers will ship your standard or custom Aluminum extrusions efficiently and economically with our "Just-In-Time" delivery. Call the G&K nearest you today for quick and reliable service!



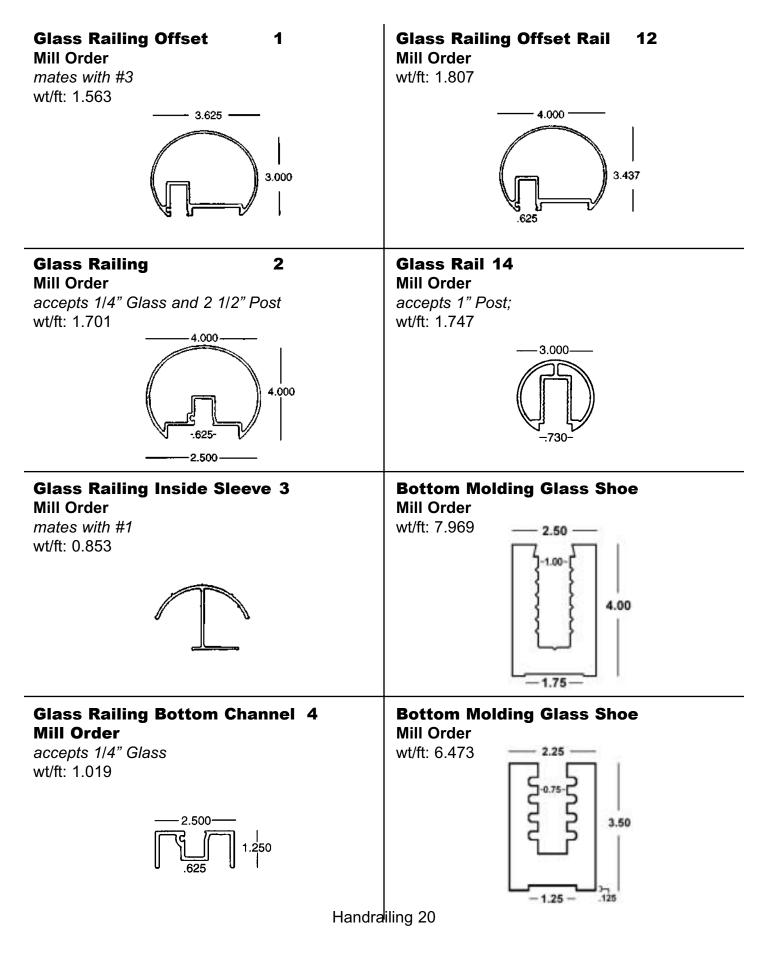


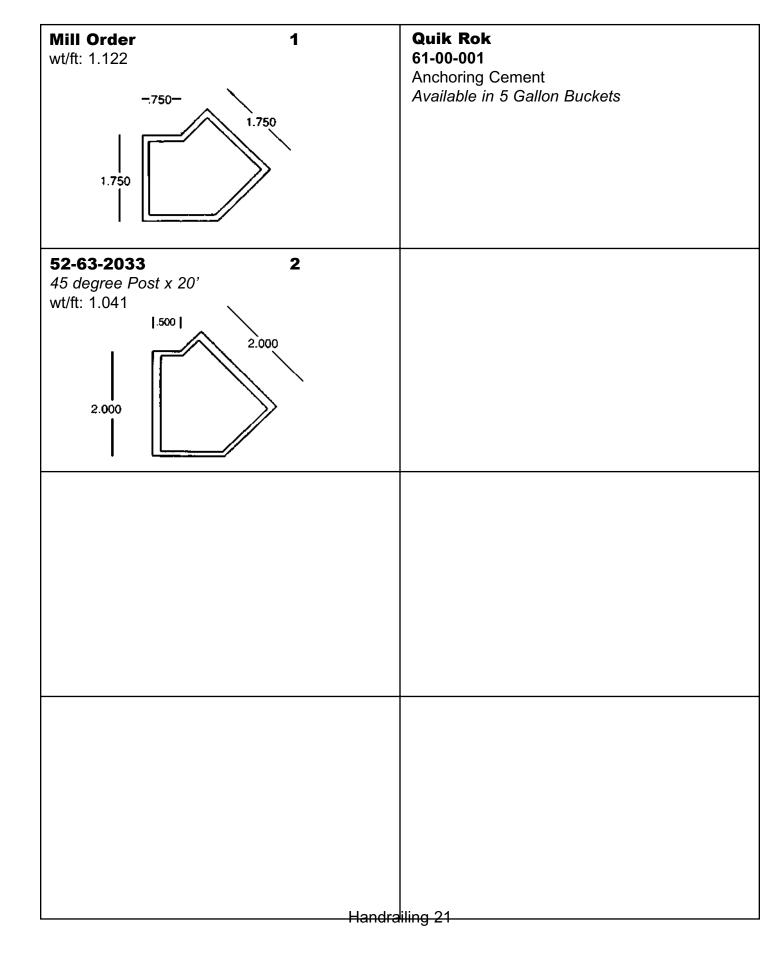







28-63-300 153 <i>accepts 3/4" Picket; accepts 1 1/2" Post</i> wt/ft: 0.582; length: 20'	
28-63-260 * 144 accepts 3/4" Picket & 2" Post mates with #146 wt/ft: 1.740; length: 24'	
6.000	
Inside Sleeve 146 52-63-4868 mates with #38 wt/ft: 1.269 length: 10' 10'	
5.230	
Handra	iling 19



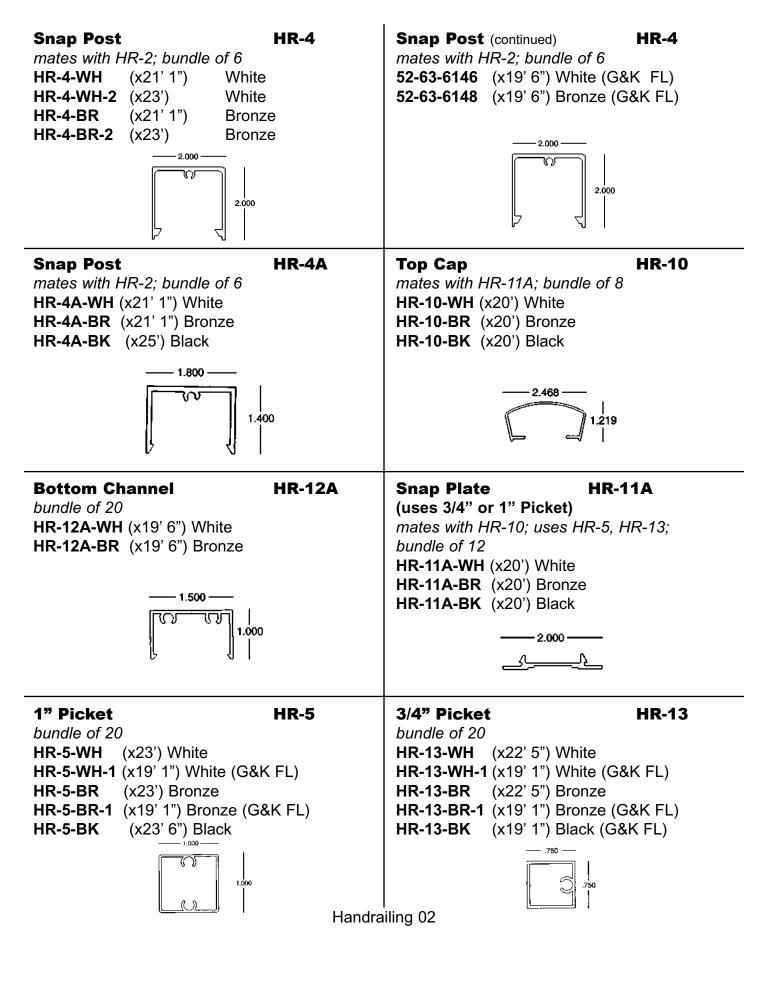


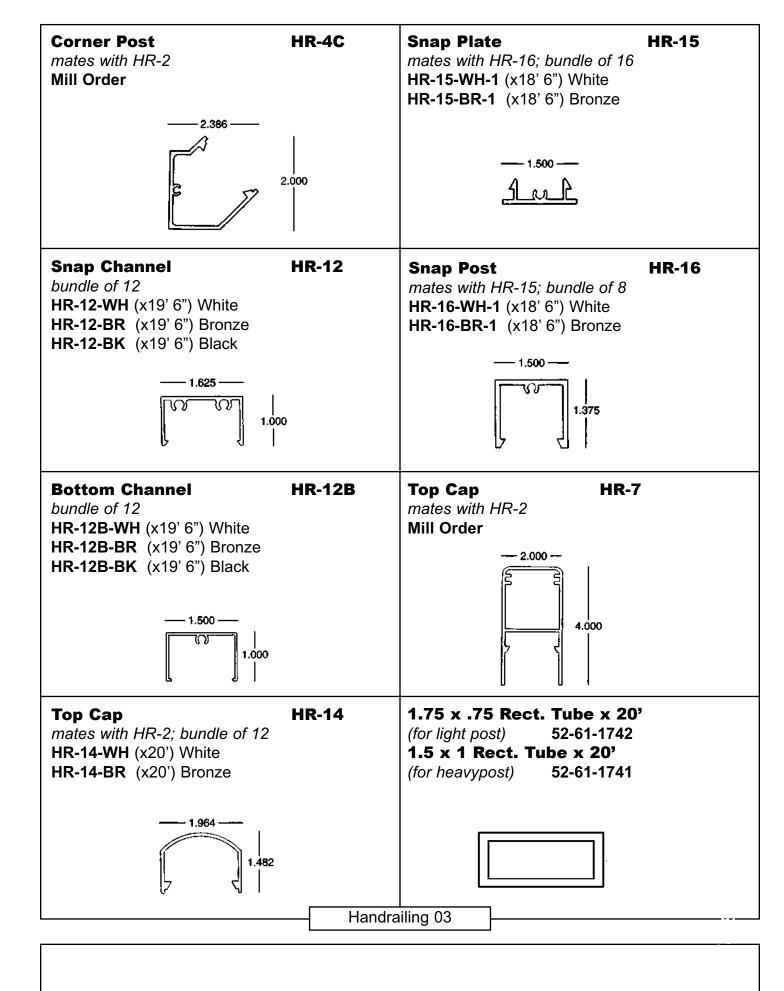
Mechanical Railing

G&K makes purchasing Handrail Extrusions easy and painless. We have a multitude of shapes including Mechanical Railing, Stock Welded Caps, Dixie Caps, Pipe & Wall Brackets; as well as Special Order Railings, Posts and Caps. Our four nationwide distribution centers will ship your standard or custom Aluminum extrusions efficiently and economically with our "Just-In-Time" delivery. Call the G&K nearest you today for quick and reliable service!

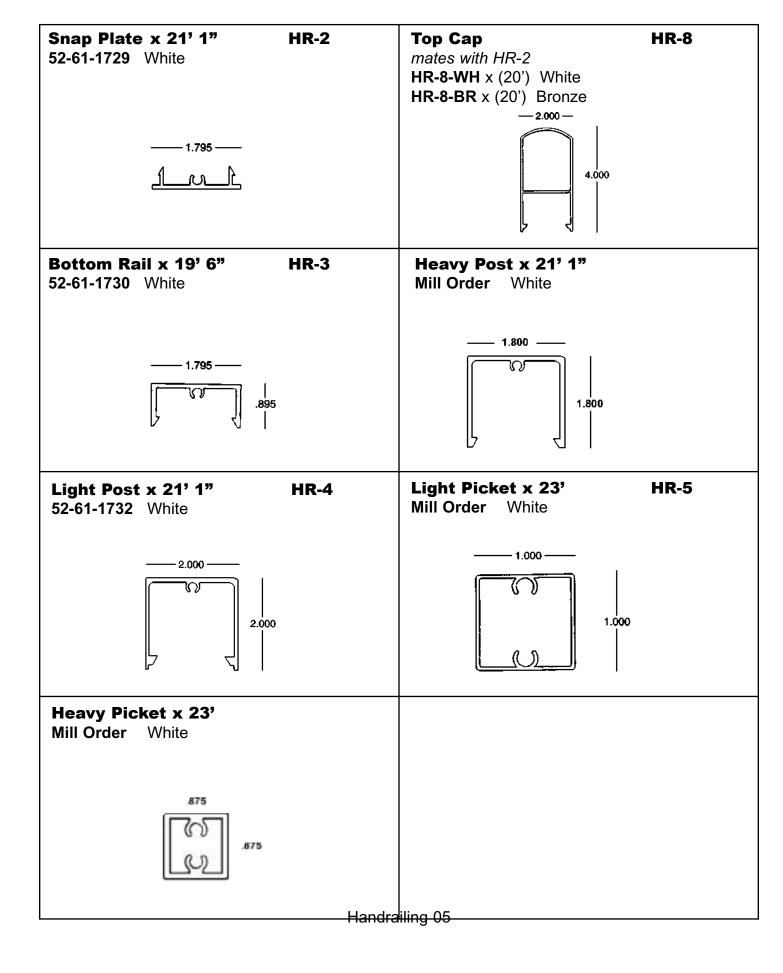


Top Cap HR-1 mates with HR-2; bundle of 8 HR-1-WH (x20') White HR-1-BR (x20') Bronze 52-63-5578 (x25') Black	Bottom Channel HR-3 mates with HR-2; bundle of 8 HR-3-WH (x19' 6") White HR-3-BR (x19' 6") Bronze 52-63-4609 (x25') Black
Snap Plate HR-2 mates with HR-1, 3, 4, 4A, 4C, 6, 7, 8, 14; bundle of 12 HR-2-WH (x21' 1") HR-2-BR (x21' 1") HR-2-BR (x21' 1") Bronze HR-2-WH-2 (x23') Bronze	Snap Plate (continued) HR-2 mates with HR-1, 3, 4, 4A, 4C, 6, 7, 8, 14; bundle of 12 52-63-6147 (x19' 6") White (G&K FL) 52-63-6149 (x19' 6") Bronze (G&K FL) HR-2B-WH (x23') White (G&K FL)* HR-2B-MB (x23') Bronze (G&K FL)* w/Picket Slot; no screw grooves





Outer Sleeve HR-1A mates with HR-1 Mill Order	Quik Rok 61-00-001 Anchoring Cement Available in 5 Gallon Buckets
Top Cap x 20' HR-1 52-61-1728 White	Chemmasters P.A.C. 61-00-000 Anchoring Cement Available in 5 Gallon Buckets
Top CapHR-17mates with HR-2HR-17-WH (x20') WhiteHR-17-BR (x20') Bronze	Touch Up Spray Paint13 ounce cans35-00-100White35-00-105Bronze
3.000	35-00-110 Ivory 35-00-115 Beige
	,



2 5/8" x 1" Hollow Dixie Cap

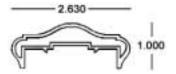
accepts 3/4" & 1" Pickets; 2 x 7/16" Channel; 2" Post 28-63-290

wt/ft: 0.558; length: 25' 10"

Outside Sleeve

wt/ft: 0.500; length: 25' 10"

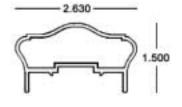
28-63-291



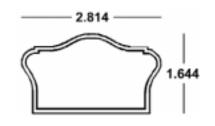
2 5/8" x 1 1/2" Hollow Dixie Cap

accepts 3/4" & 1" Pickets; 2 x 7/16" Channel; 2" Post 28-63-295

wt/ft: 0.665; length: 25' 10"

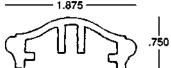


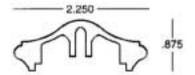
Outside Sleeve mates with 2 5/8" x 1 1/2" Hollow Dixie Cap 28-63-296 wt/ft: 0.671; length: 25' 10"



2 1/4" Dixie Cap with screw boss 28-63-111 wt/ft: 0.722; length: 20'

Handrailing 12





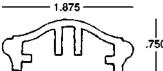
Mill Order accepts 1 1/4" Channel wt/ft: 1.180; length: 20'

mates with 2 5/8" x 1" Hollow Dixie Cap

-2.814-

1.140

*157



Pipe Bracket 160 31-63-105 wt/ft: 1.853; length: 16'	Pipe Bracket 162 31-63-120 wt/ft: 2.012; length: 16' -2.500 - 2.875 3.875
Pipe Bracket 163 31-63-135 wt/ft: 1.940; length: 16' -2.250	
T4 Temper (for bending) Size in Inches Approx (Size x OD x ID x Wall) Wt/Lin ft. Wt/Lin ft. 18-63-231 1 1/4 x 1.660 x 1.380 x .140 x 24' 0.786 18-T4-500 1 1/2 x 1.900 x 1.610 x .145 x 24' 0.940	
Handra	ailing 13